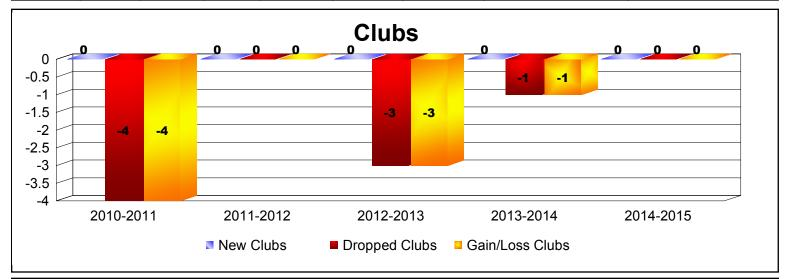
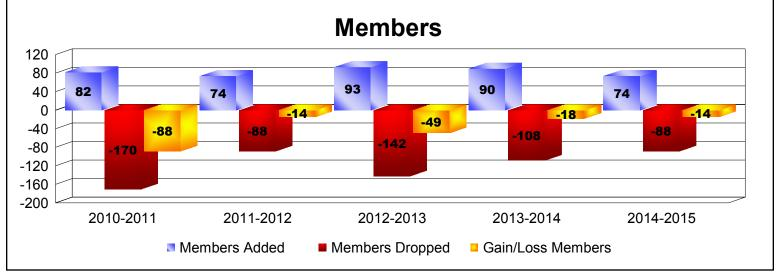
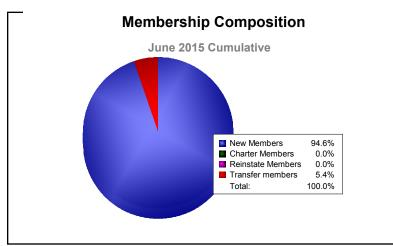
District 13 A

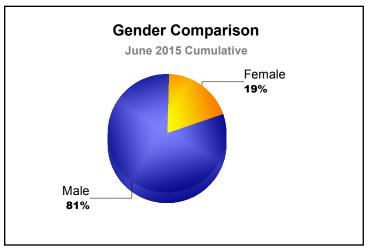
As of June 2015 Cumulative

Year	New Clubs	Dropped Clubs	Gain/ Loss Clubs	New Members	Charter Members	Reinstate Members	Transfer Members	Total Member Added	Total Members Dropped	Gain/ Loss Members
2010-2011	0	-4	-4	72	0	2	8	82	-170	-88
2011-2012	0	0	0	65	0	4	5	74	-88	-14
2012-2013	0	-3	-3	88	0	3	2	93	-142	-49
2013-2014	0	-1	-1	75	1	5	9	90	-108	-18
2014-2015	0	0	0	70	0	0	4	74	-88	-14
Average	0	-2	-2	74	0	3	6	83	-119	-37









MBR0065 Page 1 of 1 7/23/2015 9:07:31AM